

# Annual General Meeting Fresenius AG



# Fresenius Health Care Worldwide







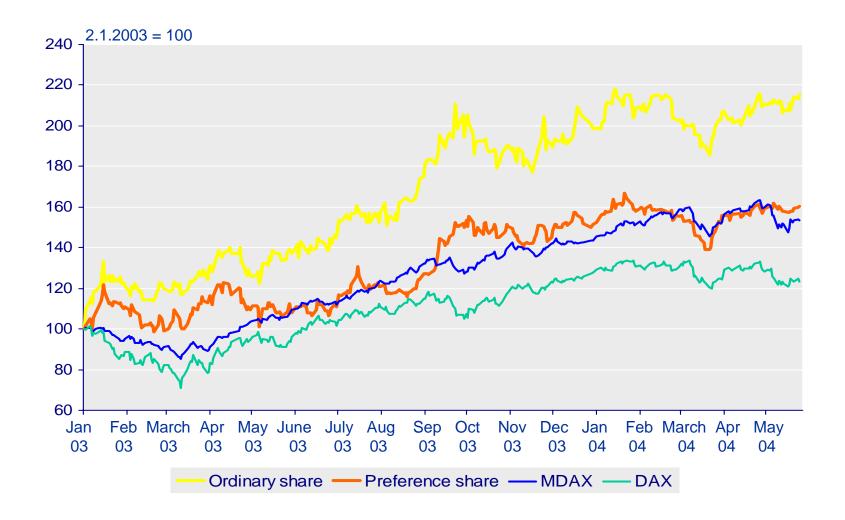
### **Agenda**

I.	Share	Perfo	rmance
	Ollaic		THIAHO

- II. Fiscal Year 2003
- III. 1st Quarter 2004
- IV. Outlook 2004
- V. Strategic Focus



# Relative Price Performance of Fresenius Shares (since January 2003)





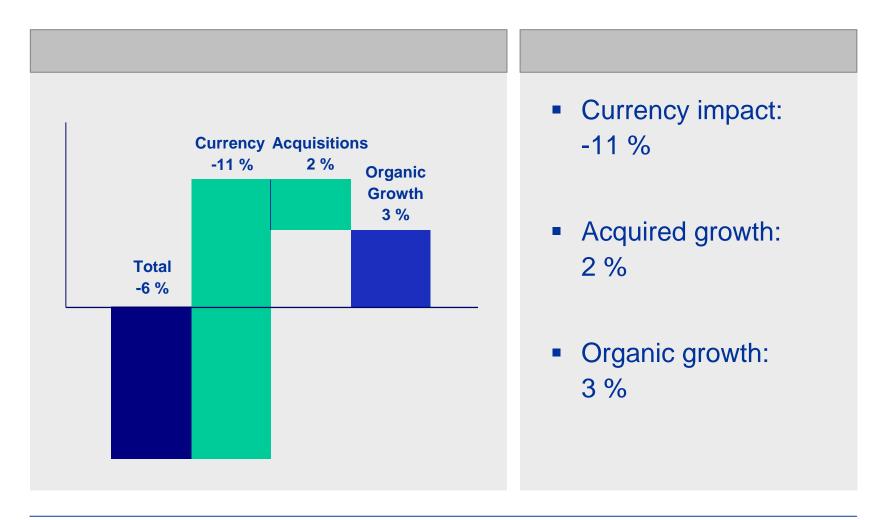
## Fresenius Fiscal Year 2003



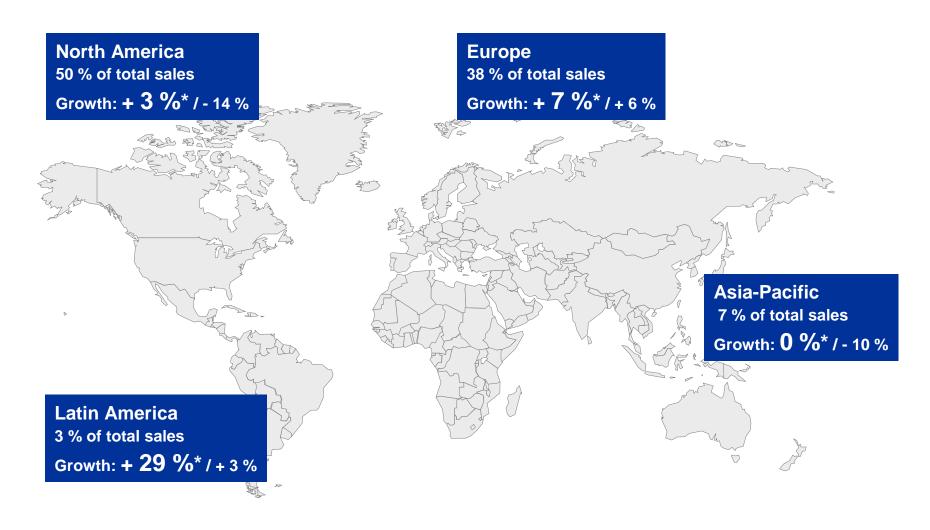




#### Fresenius Group: Sales Analysis FY 2003



#### Fresenius Group: Regional Sales Distribution and Sales Growth 2003



\*at constant currency rates



#### Fresenius Group: Earnings FY 2003

Fiscal year 2003

EBIT 781 €m

EAT 115 €m EAT without one-time expenses Fresenius ProServe
147 €m

Growth at constant currency rates

+ 5 %

- 2 %

+ 22 %

Growth at actual currency rates

- 7 %

- 14 %

+ 10 %

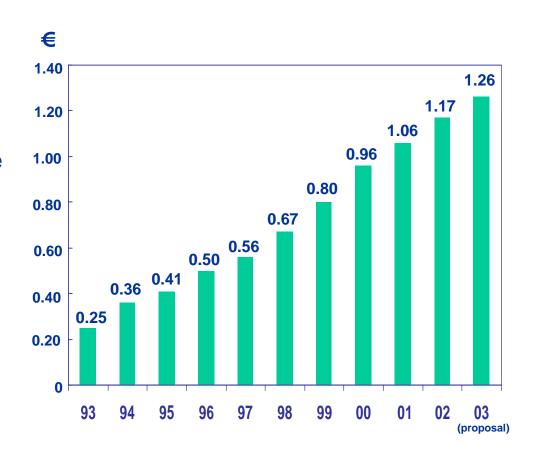


## Fresenius AG: Dividend Increase for the 11th Consecutive Year Proposed

Proposed dividend:

€ 1.23 per ordinary share € 1.26 per preference share

■ 8 % increase per share





## Fresenius Medical Care: Lifesaving Dialysis Treatments for Patients with Kidney Failure

	Sales	EAT
2003	5,528 US\$m	331 US\$m
Change vs.prev.year	+ 9 %	+ 14 %





- Leading position in dialysis worldwide
- Fresenius Medical Care treats about 120,700 patients in 1,575 dialysis clinics

#### Fresenius Kabi: Infusion and Nutrition Therapies for Patients in the Hospital and in Ambulatory Care

	Sales	EBIT
2003	1,463 €m	147 <del>€</del> m
Change vs.prev.year	+ 2 %	+ 52 %



**Products** 

- No. 1 in infusion and nutrition therapy in **Europe**
- Significant positions in emerging markets





#### Fresenius ProServe: Service Provider for Health Care

Sales EBIT EBIT
before after
one-time expenses one-time expenses

742 €m 15 €m - 19 €m

Change
vs.prev.year + 6 % - 38 % - 179 %

Management of Hospitals / Health Care Facilities



Technical Services for Health Care Facilities



- Fresenius ProServe is one of the major hospital operators in Germany
- Long-standing experience in technical health services worldwide

Technical Services for Pharmaceutical Industry





#### **Fresenius Biotech**

- New management structure implemented
- Focus on immune and cell therapies
- Very promising first results of a phase I/II clinical study with the trifunctional antibody removab® for the treatment of ovarian cancer patients with symptomatic ascites



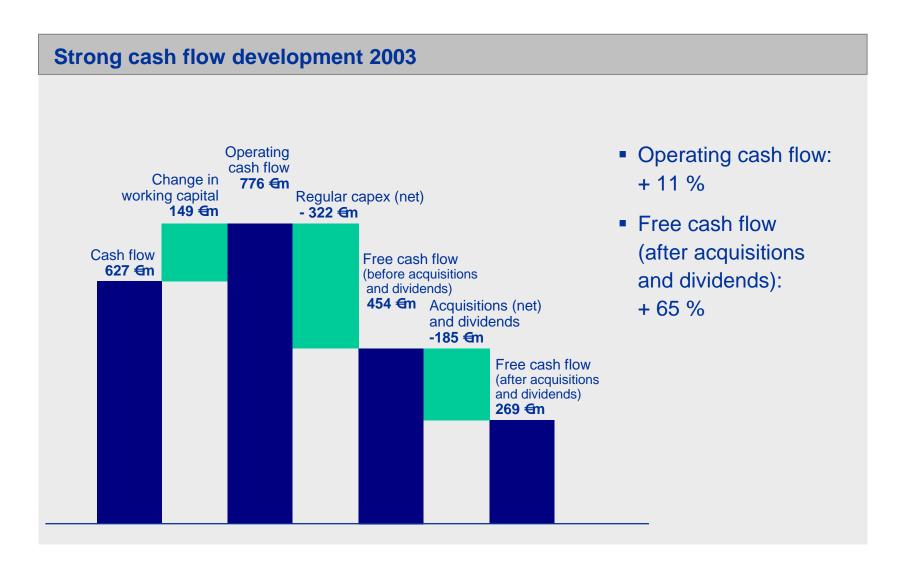
### Fresenius Group: Debt Development

€m	31.12.2003	31.12.2002
Debt*	3,148	3,707
Net debt	3,023	3,544
Net debt/EBITDA	2.7	3.0





#### Fresenius Group: Cash Flow





### Fresenius Group: Excellent start into 2004

Q1/2004

Sales 1,720 €m EBIT 197 €m EAT 39 €m

Growth at constant currency rates

Growth at actual currency rates



### **Financials by Business Segment**

Q1/2004

Fresenius Medical Care Fresenius Kabi Fresenius ProServe

Sales Growth

EBIT Growth



### Fresenius Group: Outlook 2004

Revenue growth at constant currency	Mid-single digit
Net income growth rate at constant currency	25 – 30 %
Capital expenditure	~ 300 €m
Acquisitions	~ 120 €m



# Fresenius Strategic Focus



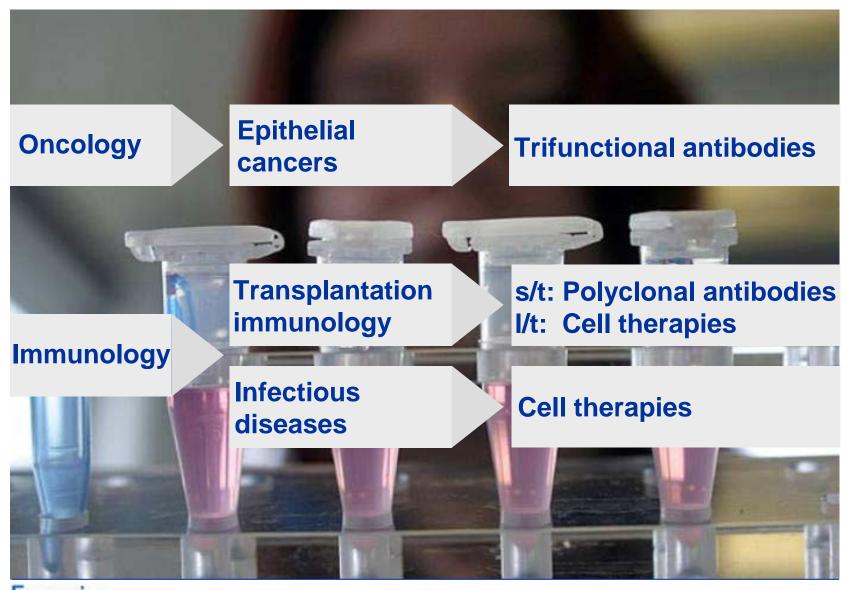




### Fresenius Kabi: Possibilities for Further Growth



# Fresenius Biotech: Focus on Oncology und Immunology






### Fresenius ProServe: Focus on Core Businesses

#### **Germany:**

Management of health care facilities



International: Technical services for health care facilities and the pharmaceutical industry





#### Globalization: Go to Where the Growth is

- Market-oriented management structure
- Focus on attractive growth markets

**North America** 

5-yr sales CAGR: 6 %

Europe



5-yr sales CAGR: 12 %

**Asia-Pacific** 



5-yr sales CAGR: 18 %

**Latin America** 



5-yr sales CAGR: 10 %

- Fresenius Medical Care entered 12 new countries in the last 5 years
- Fresenius Kabi entered 10 new countries in the last 5 years

CAGR: 1999 - 2003

#### Fresenius Group: Entrepreneurship and Synergies





# Fresenius Health Care Worldwide







#### **Fresenius**

This presentation contains forward-looking statements that are subject to various risks and uncertainties. Future results could differ materially from those described in these forward-looking statements due to certain factors, e.g. changes in business, economic and competitive conditions, regulatory reforms, results of clinical trials, foreign exchange rate fluctuations, uncertainties in litigation or investigative proceedings, and the availability of financing. Fresenius does not undertake any responsibility to update the forward-looking statements contained in this presentation.

